Video Analytics – Prof. Dr. Jürgen Gall

Video Analytics – Prof. Dr. Jürgen Gall

 $Lecture\ Survey-Fachschaft\ Informatik$ September 7, 2019

1 Lecture Evaluation

1.1 Please rate the lecture's concept.

1.1.1 How often did you attend the lecture?

Always - Never

 $50\,\%$

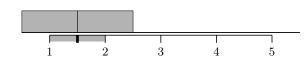
0%

0%

0%

Answers: 2 Mean: 1.5

Standard-Deviation: 0.5



1.1.2 Did the lecture appear to be clearly structured to you?

Yes - No

50 %

 $50\,\%$

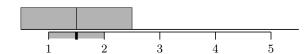
50%

0%

 $0\,\%$

Answers: 2 Mean: 1.5

Standard-Deviation: 0.5



0%

1.1.3 Have topics been illustrated by sensible examples?

Always - Never

 $50\,\%$

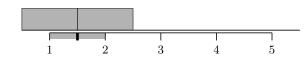
 $50\,\%$

 $0\,\%$

0%

Answers: 2 Mean: 1.5

Standard-Deviation: 0.5



0%

1.1.4 Were the slides/lecture notes helpful?

Very helpful – Not helpful

 $50\,\%$

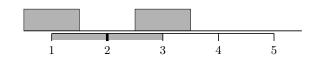
 $0\,\%$

50% 0%

 $0\,\%$

Answers: 2 Mean: 2.0

Standard-Deviation: 1.0



1.1.5 Have the topics been explained extensively enough?

Always - Never

 $50\,\%$

 $0\,\%$

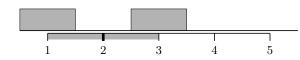
 $50\,\%$

0%

 $0\,\%$

Answers: 2 Mean: 2.0

Standard-Deviation: 1.0



2 Lecturer Evaluation

2.1 Please rate Prof. Dr. Jürgen Gall.

2.1.1 How much of the content do you understand during the lecture?

Everything – Nothing

0% 50% 50%

0 % 0 %

Answers: 2 Mean: 2.5

Standard-Deviation: 0.5




2.1.2 Did the lecturer answer your questions profoundly?

Always - Never

Answers: 2 Mean: 1.0

Standard-Deviation: 0.0




2.1.3 Was the lecturer available for questions outside of the lecture?

Always - Never

Answers: 2 Mean: 1.0

Standard-Deviation: 0.0

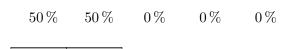


2.1.4 Could you understand the lecturer acoustically?

Very well – Not at all

Answers: 2

Standard-Deviation: 0.5





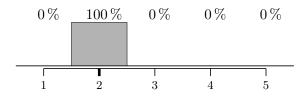
2.1.5 The speed of proceeding was...

Too fast – Too slow

Answers: 2 Mean: 2.0

Mean: 1.5

Standard-Deviation: 0.0



3 Module Evaluation

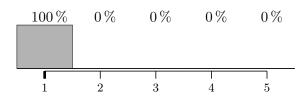
3.1 Please rate the module as a whole.

3.1.1 Did the course teach you helpful knowledge and abilities that will be useful in later work life?

Much – Nothing

Answers: 2 Mean: 1.0

Standard-Deviation: 0.0

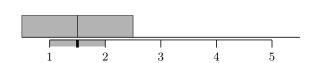


3.1.2 Do the obligatory course achievements support successful completion of the module?

Yes - No

Answers: 2 Mean: 1.5

Standard-Deviation: 0.5



 $50\,\%$

0%

0%


0%

3.1.3 Do you think the obligatory course achievements are adequate?

Yes-No

Answers: 2 Mean: 1.0

Standard-Deviation: 0.0

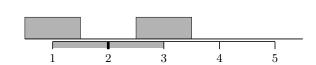


3.1.4 Did your interest in this module's field of study change?

Strongly inc. – Strongly dec.

Answers: 2 Mean: 2.0

Standard-Deviation: 1.0



 $50\,\%$

3.1.5 Would you recommend taking this module to your best friend?

Yes - No

50%

 $50\,\%$

50%

 $50\,\%$

 $0\,\%$

0%

0%

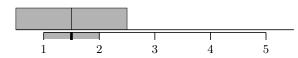
0%

0%

 $0\,\%$

Answers: 2 Mean: 1.5

Standard-Deviation: 0.5



3.1.6 In relation to the number of credit points awarded, is the amount of work to be done justified?

Too high - Too low

 $0\,\%$

 $0\,\%$

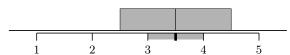
 $50\,\%$

 $50\,\%$

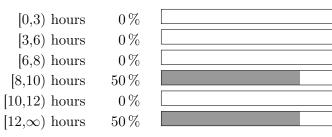
0%

Answers: 2 Mean: 3.5

Standard-Deviation: 0.5



3.2 How much time did you spend on this module every week, including lecture, exercises, exercise tasks...?



4 Exercise Evaluation

4.1 Please rate the quality of the exercises that accompanied the lecture.

4.1.1 How often did you attend the exercise class?

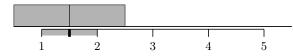
Always - Never

Aiways – Nevel

Answers: 2 Mean: 1.5

Standard-Deviation: 0.5

50% 50% 0% 0% 0%



4.1.2 Have the exercise sheets been available on time?

Always - Never

Answers: 2 Mean: 2.0

Standard-Deviation: 1.0



4.1.3 The difficulty of the exercise sheets varied...

Not at all – Greatly

0 % 0 %

50% 50%

 $0\,\%$

Answers: 2 Mean: 3.5

Standard-Deviation: 0.5



4.1.4 Did the contents of the exercises match the current contents of the lecture?

Lecture far ahead – Lecture far behind

0% 0% 100% 0% 0%

Answers: 2 Mean: 3.0

Standard-Deviation: 0.0

4.1.5 Judge the size of your exercise group!


Too big – Too small

 $0\,\% \qquad 0\,\% \qquad 50\,\% \qquad 0\,\%$

 $50\,\%$

Answers: 2 Mean: 4.0

Standard-Deviation: 1.0

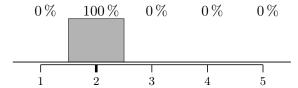


4.1.6 Usually I thought the exercises were...

Too difficult – Very easy

Answers: 2 Mean: 2.0

Standard-Deviation: 0.0



5 Exercise Class Evaluation

5.1 Please rate the exercise class you visited.

5.1.1 Has the tutor been available for questions outside of the tutorial?

Always - Never

 $50\,\%$

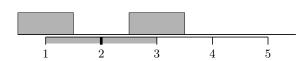
0%

 $0\,\%$

 $0\,\%$

Answers: 2 Mean: 2.0

Standard-Deviation: 1.0



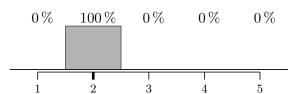
 $50\,\%$

5.1.2 Could you understand your tutor's corrections and gradings?

Always - Never

Answers: 2 Mean: 2.0

Standard-Deviation: 0.0



5.1.3 Did the tutor manage to handle all the relevant content in the exercise class?

Always - Never

Answers: 2 Mean: 3.0

Standard-Deviation: 1.0

1 2 3 4 5

0%

 $50\,\%$

 $0\,\%$

0%

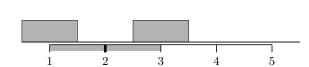
0%

5.1.4 Would you recommend visiting this exercise class?

Yes - No

Answers: 2 Mean: 2.0

Standard-Deviation: 1.0



 $50\,\%$

6 Comprehensive Rating

6.1 Please give an overall rating of the course on a scale from excellent (1) to very poor (6).

excellent (1)	50%	
good(2)	0%	
satisfactory (3)	50%	
adequate (4)	0%	
poor (5)	0%	
very poor (6)	0%	

0%

 $50\,\%$

50%

0%

7 Free Text Comments

7.1 Which aspects of the course did you like?

Exposure to state-of-the-art research ongoing in the field

7.2 What could be improved?

Exercises gradings can be generous based on level of difficulty. Nice if release of exercise sheets are announced via email with deadline as in the class.

Some topics could do with a bit more in-depth explanations

7.3 You can leave remarks and further feedback here.

Lecturers' Questionnaire

This part contains data provided by the lecturers.

1 Lecture metadata

Number of students in the lecture at the beginning of the semester

Number of students in the lecture at the end of the semester

Number of students participating in the exercise classes at the beginning of the semester

Number of students participating in the exercise classes at the end of the semester

Number of students that have registered for the exam

2 Exercise classes

Number of exercise classes

Average number of students per exercise class at the end of the semester

The students have been assigned to an exercise class in the following way:

3 Helpful stuff

There has been **no** test exam.

Sample solutions for exercise tasks have **not** been distributed.

4 Free text comments

- 4.1 In your opinion, what aspects of the module worked well this semester?
- 4.2 What would you change if you were to offer this module again and why?
- 4.3 In case there have been obligatory course achievements: Please judge on their effectivity regarding the learning success of the students.

4.4 Further remarks