# Computational Photography – Prof. Dr. Matthias B. Hullin

# Computational Photography – Prof. Dr. Matthias B. Hullin

Lecture Survey – Fachschaft Informatik

September 7, 2019

Turned in Questionnaires: 8

#### **1** Lecture Evaluation

#### 1.1 Please rate the lecture's concept.

1.1.1 How often did you attend the lecture?

Always - Never

Answers: 8 Mean: 1.8 Standard-Deviation: 1.0

1.1.2 Did the lecture appear to be clearly structured to you?

Yes – No	88%	13%	0%	0%	0%
Answers: 8 Mean: 1.1					
Standard-Deviation: 0.3	1	2	3	4	5

1.1.3 Have topics been illustrated by sensible examples?

Always - Never

Answers: 8 Mean: 1.4 Standard-Deviation: 0.7

1.1.4 Were the slides/lecture notes helpful?

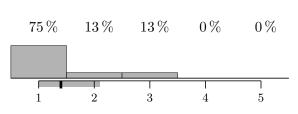
Very helpful – Not helpful

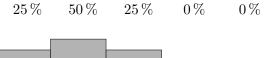
Answers: 8 Mean: 2.0 Standard-Deviation: 0.7


1.1.5 Have the topics been explained extensively enough?

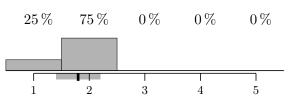
Always - Never

Answers: 8 Mean: 1.8 Standard-Deviation: 0.4









#### 2 Lecturer Evaluation

#### 2.1 Please rate Prof. Dr. Matthias B. Hullin.

2.1.1 How much of the content do you understand during the lecture?

Everything – Nothing	0%	75%	25%	0%	0%
Answers: 8 Mean: 2.2 Standard-Deviation: 0.4	1	2	1	4	5

2.1.2 Did the lecturer answer your questions profoundly?

Always – Never	75%	25%	0%	0%	0%
Answers: 8 Mean: 1.2					
Standard-Deviation: 0.4	1	2	3	4	5

2.1.3 Was the lecturer available for questions outside of the lecture?

Always – Never	86%	14%	0%	0%	0%
Answers: 7 Mean: 1.1					
Standard-Deviation: 0.3	1	$\frac{1}{2}$	 3	4	5

2.1.4 Could you understand the lecturer acoustically?

Very well – Not at all	75%	25%	0%	0%	0%
Answers: 8 Mean: 1.2 Standard-Deviation: 0.4		2	3	 	5

 $0\,\%$ 

1

 $0\,\%$ 

Т

2

 $100\,\%$ 

3

 $0\,\%$ 

Т

4

 $0\,\%$ 

٦.

5

2.1.5 The speed of proceeding was...

Too fast - Too slow

Answers: 8 Mean: 3.0 Standard-Deviation: 0.0

#### **3 Module Evaluation**

Standard-Deviation: 0.7

#### 3.1 Please rate the module as a whole.

3.1.1 Did the course teach you helpful knowledge and abilities that will be useful in later work life?  $13\,\%$  $50\,\%$  $38\,\%$ 0%0%Much – Nothing Answers: 8 Mean: 2.2Standard-Deviation: 0.7 1 23 4 53.1.2 Do the obligatory course achievements support successful completion of the module? Yes - No $38\,\%$  $50\,\%$  $13\,\%$ 0%0%Answers: 8 Mean: 1.8 Standard-Deviation: 0.7 3  $\mathbf{2}$ 51 4 3.1.3 Do you think the obligatory course achievements are adequate?  $38\,\%$  $63\,\%$ 0%0%0%Yes - NoAnswers: 8 Mean: 1.6 Standard-Deviation: 0.5 3 1  $\mathbf{2}$ 4  $\mathbf{5}$ 3.1.4 Did your interest in this module's field of study change?  $13\,\%$  $50\,\%$  $38\,\%$  $0\,\%$  $0\,\%$ Strongly inc. – Strongly dec. Answers: 8 Mean: 2.2П Standard-Deviation: 0.7 2 3 4 51 3.1.5 Would you recommend taking this module to your best friend?  $38\,\%$  $13\,\%$ 0% $0\,\%$  $50\,\%$ Yes - NoAnswers: 8 Mean: 1.8

1

 $\mathbf{2}$ 

3

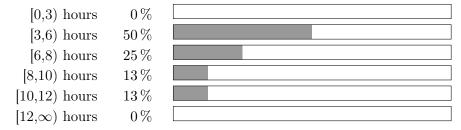
4

 $\mathbf{5}$ 

3.1.6 In relation to the number of credit points awarded, is the amount of work to be done justified?



3.2 How much time did you spend on this module every week, including lecture, exercises, exercise tasks...?



1

Т

 $\dot{2}$ 

Т

3

Т

4

٦

 $\dot{5}$ 

#### **4** Exercise Evaluation

#### 4.1 Please rate the quality of the exercises that accompanied the lecture.

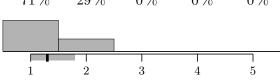
4.1.1 How often did you attend the exercise class?

Always – Never	50%	38%	13%	0%	0%
Answers: 8 Mean: 1.6					
Standard-Deviation: 0.7	1	2	3	4	5
4.1.2 Have the exercise sheets been available on time?					
Always – Never	88%	13%	0%	0%	0%

Answers: 8 Mean: 1.1 Standard-Deviation: 0.3 4.1.3 The difficulty of the exercise sheets varied...

Not at all – Greatly	0%	38%	63%	0%	0%
Answers: 8	Γ				
Mean: 2.6 Standard-Deviation: 0.5	1	2	3	4	5
4.1.4 Did the contents of the exercises match the current of	contents of	of the lec	ture?		
Lecture far ahead – Lecture far behind	0%	13%	88 %	0%	0%
Answers: 8					
Mean: 2.9 - Standard-Deviation: 0.3		I			
Standard-Deviation: 0.5	1	2	3	4	5
4.1.5 Judge the size of your exercise group!					
Too big – Too small	0%	13%	88 %	0%	0%
Answers: 8					
Mean: 2.9 - Standard-Deviation: 0.3					
Standard-Deviation. 0.5	1	2	3	4	5
4.1.6 Usually I thought the exercises were					
Too difficult – Very easy	0%	0%	75%	25%	0%
Answers: 8		[			
Mean: 3.2 - Standard-Deviation: 0.4	1	2	3	4	5
	1	2	5	Ŧ	0
5 Exercise Class Evaluation					
5.1 Please rate the exercise class you visited.					
5.1.1 Has the tutor been available for questions outside of	the tuto	rial?			
4.1 NT					
Always - Never	71%	29%	0%	0%	0%

Answers: 7 Mean: 1.3 Standard-Deviation: 0.5



5.1.2 Could you understand your tutor's corrections and gradings?



5.1.3 Did the tutor manage to handle all the relevant content in the exercise class?

Always – Never	88 %	13%	0%	0%	0%
Answers: 8					
Mean: 1.1 Standard-Deviation: 0.3	1	2	3	4	5

88%

1

 $13\,\%$ 

 $\mathbf{2}$ 

 $0\,\%$ 

 $\frac{1}{3}$ 

 $0\,\%$ 

4

 $0\,\%$ 

5

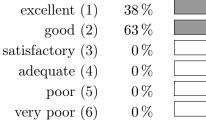
5.1.4 Would you recommend visiting this exercise class?


Yes – No

Answers: 8 Mean: 1.1 Standard-Deviation: 0.3

#### 6 Comprehensive Rating

6.1 Please give an overall rating of the course on a scale from excellent (1) to very poor (6).





#### 7 Free Text Comments

7.1 Which aspects of the course did you like?

I like that there waas a project.

lecture + exercise are great

very practical

A topic that sometimes gets overlooked in CG but is still quite relevant and interesting

The optical and sensor knowledge

7.2 What could be improved?

a bit better planned out before

Project time!!

Need more tutorial about the course project.

7.3 You can leave remarks and further feedback here.

# Lecturers' Questionnaire

This part contains data provided by the lecturers.

## 1 Lecture metadata

Number of students in the lecture at the beginning of the semester	15
Number of students in the lecture at the end of the semester	10
Number of students participating in the exercise classes at the beginning of the semester	15
Number of students participating in the exercise classes at the end of the semester	13
Number of students that have registered for the exam	13

# 2 Exercise classes

Number of exercise classes	1
Average number of students per exercise class at the end of the semester	13

The students have been assigned to an exercise class in the following way:

By force ;)

# 3 Helpful stuff

There has been **no** test exam.

Sample solutions for exercise tasks have **not** been distributed.

# 4 Free text comments

- 4.1 In your opinion, what aspects of the module worked well this semester?
- 4.2 What would you change if you were to offer this module again and why?
- 4.3 In case there have been obligatory course achievements: Please judge on their effectivity regarding the learning success of the students.

4.4 Further remarks