The art of cryptography: secure internet & e-passports – Dr. Michael Nüsken

The art of cryptography: secure internet & e-passports – Dr. Michael Nüsken

Lecture Survey – Fachschaft Informatik

October 28, 2018

Turned in Questionnaires: 5

1 Lecture Evaluation

1.1 Please rate the lecture's concept.

1.1.1 How often did you attend the lecture?

Always – Never	60%	40%	0%	0%	0%
Answers: 5					
Mean: 1.4 Standard-Deviation: 0.5	1	2	3	1 4	5
1.1.2 Did the lecture appear to be clearly structured to y	rou?				
Yes - No	40%	60%	0%	0%	0%
Answers: 5					
Mean: 1.6 Standard-Deviation: 0.5	1	2	3	1	5
	-	-	Ŭ	-	Ŭ
1.1.3 Have topics been illustrated by sensible examples?					
Always – Never	60%	40%	0%	0%	0%
Answers: 5	-				
Mean: 1.4 Standard-Deviation: 0.5	1	2	3	1 4	5
	Ĩ	2	0	Ĩ	U
1.1.4 Were the slides/lecture notes helpful?					
Very helpful – Not helpful	80%	0%	20%	0%	0%
Answers: 5		_			
Mean: 1.4 Standard-Deviation: 0.8	1	2	3	4	5
	1	Z	3	4	5
1.1.5 Have the topics been explained extensively enough:	2				
Always – Never	100%	0%	0%	0%	0%
Answers: 5					
Mean: 1.0 Standard-Deviation: 0.0	I	2		1	
	1	2	3	4	5

2 Lecturer Evaluation

2.1 Please rate Dr. Michael Nüsken.

2.1.1 How much of the content do you understand during the lecture?

Answers: 5 Mean: 1.4 Standard-Deviation: 0.5 2.1.2 Did the lecturer answer your questions profoundly? Always – Never Always – Never 100% 0% 0% 0% 0% Answers: 5 Mean: 1.0 Standard-Deviation: 0.0 1 2 3 4 $52.1.3 Was the lecturer available for questions outside of the lecture?Always – Never80%$ 20% 0% 0% 0% Answers: 5 Mean: 1.2 Standard-Deviation: 0.4 1 2 3 4 $52.1.4 Could you understand the lecturer acoustically?Very well – Not at all80%$ 20% 0% 0% 0% 1 2 3 4 $52.1.5 The speed of proceeding was$	Everything – Nothing	60%	40%	0%	0%	0%
Standard-Deviation: 0.5123452.1.2 Did the lecturer answer your questions profoundly?Always – Never100 %0 %0 %Answers: 5Mean: 1.0Standard-Deviation: 0.012342.1.3 Was the lecturer available for questions outside of the lecture?Always – Never80 %20 %0 %0 %Answers: 5Mean: 1.2Standard-Deviation: 0.412342.1.4 Could you understand the lecturer acoustically?Very well – Not at all80 %20 %0 %0 %Answers: 5Mean: 1.2Standard-Deviation: 0.412345Mean: 1.2Standard-Deviation: 0.4123452.1.5 The speed of proceeding was						
2.1.2 Did the lecturer answer your questions profoundly? Always - Never Answers: 5 Mean: 1.0 Standard-Deviation: 0.0 2.1.3 Was the lecturer available for questions outside of the lecture? Always - Never Always - Never 80% 20% 0% 0% 0% 0% Answers: 5 Mean: 1.2 Standard-Deviation: 0.4 2.1.4 Could you understand the lecturer acoustically? Very well - Not at all 80% 20% 0% 0% 0% 0% Answers: 5 Mean: 1.2 Standard-Deviation: 0.4 2.1.4 Could you understand the lecturer acoustically? Very well - Not at all 80% 20% 0% 0% 0% 0% Answers: 5 Mean: 1.2 Standard-Deviation: 0.4 2.1.5 The speed of proceeding was		1	2	3	1	5
Always - Never 100% 0% 0% 0% 0% 0% Answers: 5Mean: 1.0Standard-Deviation: 0.012.1.3 Was the lecturer available for questions outside of the lecture?Always - Never 80% 20% 0% 0% Answers: 5Mean: 1.2Standard-Deviation: 0.4 1 2 3 4 2.1.4 Could you understand the lecturer acoustically?Very well - Not at all 80% 20% 0% 0% Answers: 5Mean: 1.2Standard-Deviation: 0.4 1 2 3 4 52.1.5 The speed of proceeding was		-	-	Ŭ	-	J. J
Answers: 5 Mean: 1.0 Standard-Deviation: 0.0 2.1.3 Was the lecturer available for questions outside of the lecture? Always – Never Always – Never 80% 20% 0% 0% 0% Answers: 5 Mean: 1.2 Standard-Deviation: 0.4 2.1.4 Could you understand the lecturer acoustically? Very well – Not at all 80% 20% 0% 0% 0% Answers: 5 Mean: 1.2 Standard-Deviation: 0.4 2.1.5 The speed of proceeding was	2.1.2 Did the lecturer answer your questions profoundly	?				
Mean: 1.0 Standard-Deviation: 0.0 1 2 3 4 5 2.1.3 Was the lecturer available for questions outside of the lecture? Always – Never Always – Never 80% 20% 0% 0% 0% Answers: 5 Mean: 1.2 Standard-Deviation: 0.4 2.1.4 Could you understand the lecturer acoustically? Very well – Not at all 80% 20% 0% 0% 0% 0% Answers: 5 Mean: 1.2 Standard-Deviation: 0.4 3 4 5 2.1.4 Could you understand the lecturer acoustically? Very well – Not at all Answers: 5 Mean: 1.2 Standard-Deviation: 0.4 3 4 5 2.1.5 The speed of proceeding was	Always – Never	100%	0%	0%	0%	0%
Standard-Deviation: 0.0 1111112.1.3 Was the lecturer available for questions outside of the lecture?Always - Never 80% 20% 0% 0% Answers: 5Mean: 1.2Standard-Deviation: 0.4 1 2 3 4 5 2.1.4 Could you understand the lecturer acoustically?Very well - Not at all 80% 20% 0% 0% Answers: 5Mean: 1.2Standard-Deviation: 0.4 1 2 3 4 52.1.5 The speed of proceeding was						
2.1.3 Was the lecturer available for questions outside of the lecture? Always – Never 80% 20% 0% 0% 0% 0% Answers: 5 Mean: 1.2 Standard-Deviation: 0.4 1 2 3 4 5 2.1.4 Could you understand the lecturer acoustically? Very well – Not at all 80% 20% 0% 0% 0% 0% Answers: 5 Mean: 1.2 Standard-Deviation: 0.4 1 2 3 4 5 2.1.5 The speed of proceeding was			2	3	4	5
Always - Never 80% 20% 0% 0% 0% Answers: 5Mean: 1.2123452.1.4 Could you understand the lecturer acoustically?12345Very well - Not at all 80% 20% 0% 0% 0% Answers: 5Mean: 1.2 1 2345Standard-Deviation: 0.4 1 2 3 4 5 2.1.5 The speed of proceeding was 3% 4 5						
Answers: 5 Mean: 1.2 Standard-Deviation: 0.4 2.1.4 Could you understand the lecturer acoustically? Very well – Not at all Answers: 5 Mean: 1.2 Standard-Deviation: 0.4 2.1.5 The speed of proceeding was	2.1.3 Was the lecturer available for questions outside of	the lecture?				
Mean: 1.2 Standard-Deviation: 0.4Image: 1 1Image: 1 22.1.4 Could you understand the lecturer acoustically?Very well – Not at allAnswers: 5 Mean: 1.2 Standard-Deviation: 0.42.1.5 The speed of proceeding was	Always – Never	80 %	20%	0%	0%	0%
Standard-Deviation: 0.4 111112.1.4 Could you understand the lecturer acoustically?Very well – Not at all 80% 20% 0% 0% Answers: 5Mean: 1.2Standard-Deviation: 0.4 2.1.5 The speed of proceeding was						
Very well - Not at all 80% 20% 0% 0% 0% Answers: 5 Mean: 1.2 Standard-Deviation: 0.4 1	M 10					
Very well - Not at all 80% 20% 0% 0% 0% Answers: 5 Mean: 1.2 Standard-Deviation: 0.4 1		1	2	3	4	5
Answers: 5 Mean: 1.2 Standard-Deviation: 0.4 2.1.5 The speed of proceeding was	Standard-Deviation: 0.4	1	2	3	4	5
Mean: 1.2 Standard-Deviation: 0.4 2.1.5 The speed of proceeding was	Standard-Deviation: 0.4	1	2	1 3	1 4	5
Standard-Deviation: 0.4 1 1 1 1 2.1.5 The speed of proceeding was	Standard-Deviation: 0.4 2.1.4 Could you understand the lecturer acoustically?					
	 Standard-Deviation: 0.4 2.1.4 Could you understand the lecturer acoustically? Very well – Not at all Answers: 5 					
	 Standard-Deviation: 0.4 2.1.4 Could you understand the lecturer acoustically? Very well – Not at all Answers: 5 Mean: 1.2 	80 %	20 %	0 %	0 %	0 %
	 Standard-Deviation: 0.4 2.1.4 Could you understand the lecturer acoustically? Very well – Not at all Answers: 5 Mean: 1.2 	80 %	20 %	0 %	0 %	0 %
Too fast – Too slow 0% 20% 40% 0%	 Standard-Deviation: 0.4 2.1.4 Could you understand the lecturer acoustically? Very well – Not at all Answers: 5 Mean: 1.2 Standard-Deviation: 0.4 	80 %	20 %	0 %	0 %	0 %
Answers: 5	 Standard-Deviation: 0.4 2.1.4 Could you understand the lecturer acoustically? Very well – Not at all Answers: 5 Mean: 1.2 Standard-Deviation: 0.4 	80 %	20 %	0 %	0 %	0 %
Standard-Deviation: 0.7 1 2 3 4 5	 Standard-Deviation: 0.4 2.1.4 Could you understand the lecturer acoustically? Very well – Not at all Answers: 5 Mean: 1.2 Standard-Deviation: 0.4 2.1.5 The speed of proceeding was Too fast – Too slow 	80 %	20 %	0%	0%	0%

3 Module Evaluation

3.1 Please rate the module as a whole.

3.1.1 Did the course teach you helpful knowledge and abilities that will be useful in later work life?

Much – Nothing	0%	80%	20%	0%	0%
Answers: 5 Mean: 2.2					
Standard-Deviation: 0.4	1	2	3	4	5

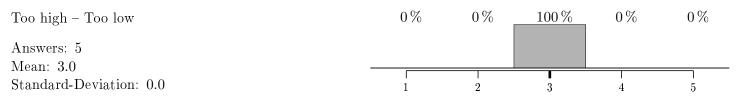
3.1.2 Do the obligatory course achievements support successful completion of the module?

Yes - No	40%	60%	0%	0%	0%
Answers: 5 Mean: 1.6					
Standard-Deviation: 0.5	1	2	3	4	5


3.1.3 Do you think the obligatory course achievements are adequate?

Yes – No	40%	60%	0%	0%	0%
Answers: 5 Mean: 1.6 Standard-Deviation: 0.5	1	2	3	4	5
3.1.4 Did your interest in this module's field of study cha	nge?				
Strongly inc. – Strongly dec.	0%	60%	40%	0%	0%
Answers: 5 Mean: 2.4 Standard-Deviation: 0.5	المراجع المراجع 1	2	3	1 4	5
3.1.5 Would you recommend taking this module to your	best friend?				
Yes - No	0 %	100%	0%	0%	0%
Answers: 4 Mean: 2.0 Standard-Deviation: 0.0					
Standard-Deviation. 0.0	1	2	3	4	5

3.1.6 In relation to the number of credit points awarded, is the amount of work to be done justified?



3.2 How much time did you spend on this module every week, including lecture, exercises, exercise tasks...?



4 Exercise Evaluation

4.1 Please rate the quality of the exercises that accompanied the lecture.

4.1.1 How often did you attend the exercise class?

Always – Never	20%	60%	0%	20%	0%
Answers: 5 Mean: 2.2 Standard-Deviation: 1.0					
Standard-Deviation. 1.0	1	2	3	4	5
4.1.2 Have the exercise sheets been available on time?					
Always – Never	100 %	0%	0%	0%	0%
Answers: 5					
Mean: 1.0 Standard-Deviation: 0.0	1	2	3	4	5
4.1.3 The difficulty of the exercise sheets varied					
Not at all – Greatly	0%	20%	40%	40%	0%
Answers: 5	г	[
Mean: 3.2 Standard-Deviation: 0.7	I	2	3	4	5

4.1.4 Did the contents of the exercises match the current contents of the lecture?

Lecture far ahead – Lecture far behind	0%	0 %	100%	0%	0%
Answers: 4 Mean: 3.0					
Standard-Deviation: 0.0	1	2	3	4	5
4.1.5 Judge the size of your exercise group!					
Too big – Too small	0%	0%	75%	25~%	0%
Answers: 4 Mean: 3.2					
Standard-Deviation: 0.4	1	2	3	4	5
4.1.6 Usually I thought the exercises were					
Too difficult – Very easy	0.07	20.07	20 M	0.04	0.07
roo amount very easy	0%	20%	80%	0%	0%
Answers: 5 Mean: 2.8	0 %	20 %	80 %	0 %	0 %

5 Exercise Class Evaluation

5.1 Please rate the exercise class you visited.

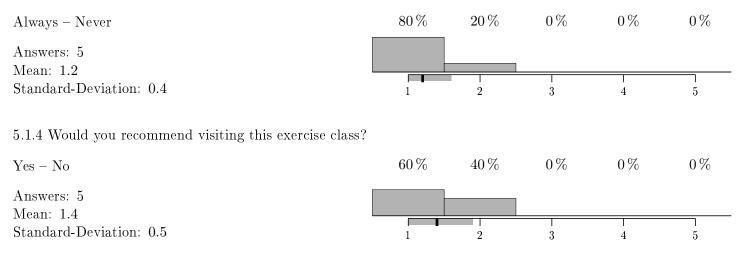
5.1.1 Has the tutor been available for questions outside of the tutorial?

Always – Never	80%	20%	0%	0%	0%
Answers: 5 Mean: 1.2 Standard-Deviation: 0.4		2	1 3	4	5

5.1.2 Could you understand your tutor's corrections and gradings?


Always – Never	60%	20%	20%	0%	0%
Answers: 5 Mean: 1.6					
Standard-Deviation: 0.8	1	2	3	4	5

5.1.3 Did the tutor manage to handle all the relevant content in the exercise class?



6 Comprehensive Rating

6.1 Please give an overall rating of the course on a scale from excellent (1) to very poor (6).



7 Free Text Comments

7.1 Which aspects of the course did you like?

Well structured and explained motivating grading

The amount of bonus points

Argumenting slides by hand-written notes

7.2 What could be improved?

7.3 You can leave remarks and further feedback here.

Maybe try to find another PDF presenter app, that behaves a little nicer than Adobe