Computational Photography – Prof. Dr. Matthias B. Hullin

Computational Photography – Prof. Dr. Matthias B. Hullin

Lecture Survey – Fachschaft Informatik

October 28, 2018

1 Lecture Evaluation

1.1 Please rate the lecture's concept.

1.1.1 How often did you attend the lecture?

Always - Never

0%

 $40\,\%$

 $40\,\%$

 $20\,\%$

0%

Answers: 5 Mean: 2.8

Standard-Deviation: 0.7



1.1.2 Did the lecture appear to be clearly structured to you?

Yes - No

 $33\,\%$

67%

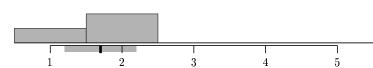
0%

0%

0%

Answers: 6 Mean: 1.7

Standard-Deviation: 0.5



1.1.3 Have topics been illustrated by sensible examples?

Always – Never

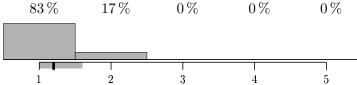
 $83\,\%$

 $17\,\%$

0%

Answers: 6 Mean: 1.2

Standard-Deviation: 0.4



1.1.4 Were the slides/lecture notes helpful?

Very helpful – Not helpful

 $50\,\%$

 $50\,\%$

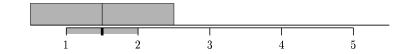
0%

0%

0%

Answers: 6 Mean: 1.5

Standard-Deviation: 0.5



1.1.5 Have the topics been explained extensively enough?

Always - Never

 $67\,\%$

 $33\,\%$

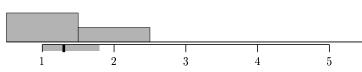
 $0\,\%$

0%

0%

Answers: 6 Mean: 1.3

Standard-Deviation: 0.5



2 Lecturer Evaluation

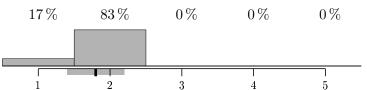
2.1 Please rate Prof. Dr. Matthias B. Hullin.

2.1.1 How much of the content do you understand during the lecture?

Everything – Nothing

Answers: 6 Mean: 1.8

Standard-Deviation: 0.4




2.1.2 Did the lecturer answer your questions profoundly?

Always - Never

Answers: 6 Mean: 1.0

Standard-Deviation: 0.0




2.1.3 Was the lecturer available for questions outside of the lecture?

Always - Never

Answers: 6 Mean: 1.0

Standard-Deviation: 0.0

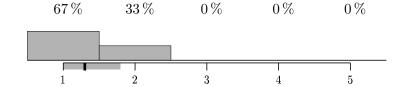


2.1.4 Could you understand the lecturer acoustically?

Very well – Not at all

Answers: 6 Mean: 1.3

Standard-Deviation: 0.5

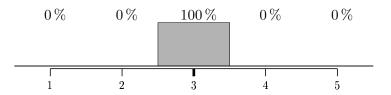


2.1.5 The speed of proceeding was...

Too fast - Too slow

Answers: 6 Mean: 3.0

Standard-Deviation: 0.0



3 Module Evaluation

3.1 Please rate the module as a whole.

3.1.1 Did the course teach you helpful knowledge and abilities that will be useful in later work life?

Much - Nothing

25%

50%

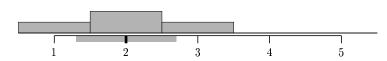
 $25\,\%$

0%

0%

Answers: 4 Mean: 2.0

Standard-Deviation: 0.7



3.1.2 Do the obligatory course achievements support successful completion of the module?

Yes - No

 $50\,\%$

 $33\,\%$

17%


0%

0%

 $0\,\%$

Answers: 6 Mean: 1.7

Standard-Deviation: 0.7



3.1.3 Do you think the obligatory course achievements are adequate?

Yes - No

67%

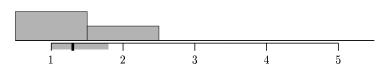
 $33\,\%$

0%

0%

Answers: 6 Mean: 1.3

Standard-Deviation: 0.5



3.1.4 Did your interest in this module's field of study change?

Strongly inc. – Strongly dec.

 $33\,\%$

 $50\,\%$

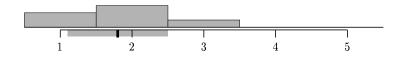
 $17\,\%$

0%

0%

Answers: 6 Mean: 1.8

Standard-Deviation: 0.7



3.1.5 Would you recommend taking this module to your best friend?

Yes - No

67%

 $33\,\%$


0%

0%

Answers: 6 Mean: 1.3

Standard-Deviation: 0.5

0%

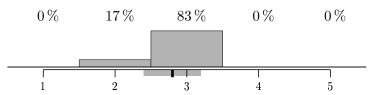


3.1.6 In relation to the number of credit points awarded, is the amount of work to be done justified?

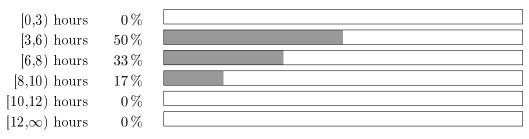
Too high – Too low

Answers: 6 Mean: 2.8

Standard-Deviation: 0.4



3.2 How much time did you spend on this module every week, including lecture, exercises, exercise tasks...?



4 Exercise Evaluation

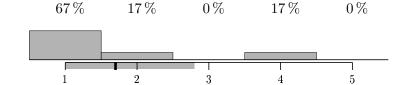
4.1 Please rate the quality of the exercises that accompanied the lecture.

4.1.1 How often did you attend the exercise class?

Always - Never

Answers: 6 Mean: 1.7

Standard-Deviation: 1.1

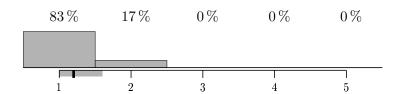


4.1.2 Have the exercise sheets been available on time?

Always - Never

Answers: 6 Mean: 1.2

Standard-Deviation: 0.4

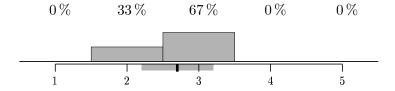


4.1.3 The difficulty of the exercise sheets varied...

Not at all – Greatly

Answers: 6 Mean: 2.7

Standard-Deviation: 0.5

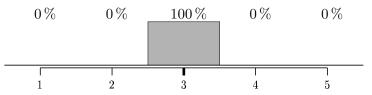


4.1.4 Did the contents of the exercises match the current contents of the lecture?

Lecture far ahead – Lecture far behind

Answers: 6

Mean: 3.0 Standard-Deviation: 0.0

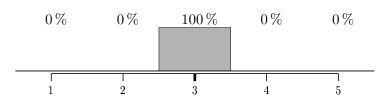


4.1.5 Judge the size of your exercise group!

Too big - Too small

Answers: 6 Mean: 3.0

Standard-Deviation: 0.0

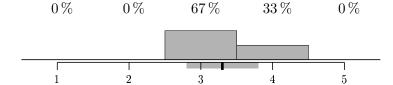


4.1.6 Usually I thought the exercises were...

Too difficult – Very easy

Answers: 6 Mean: 3.3

Standard-Deviation: 0.5



5 Exercise Class Evaluation

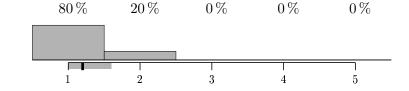
5.1 Please rate the exercise class you visited.

5.1.1 Has the tutor been available for questions outside of the tutorial?

Always - Never

Answers: 5 Mean: 1.2

Standard-Deviation: 0.4



5.1.2 Could you understand your tutor's corrections and gradings?

Always - Never

Answers: 6 Mean: 1.3

Standard-Deviation: 0.5

0%0%0% $67\,\%$ 33%




5.1.3 Did the tutor manage to handle all the relevant content in the exercise class?

Always - Never

Answers: 6 Mean: 1.5

Standard-Deviation: 0.8



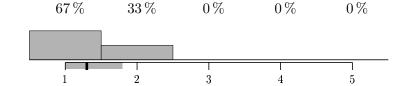


5.1.4 Would you recommend visiting this exercise class?

Yes - No

Answers: 6 Mean: 1.3

Standard-Deviation: 0.5



6 Comprehensive Rating

6.1 Please give an overall rating of the course on a scale from excellent (1) to very poor (6).

excellent (1)	67%	
good(2)	33%	
satisfactory (3)	0%	
adequate (4)	0%	
poor (5)	0%	
very poor (6)	0%	

7 Free Text Comments

- 7.1 Which aspects of the course did you like?
- nice examples on lectures
- very nice exercises
- explanation always give the full understanding
- structure
- method of explanations
- mixture of practical explorations

the project itself

The course project

- project
- paper reading at the end of the lecture

7.2 What could be improved?

- the lecturer might change a little bit hour he sounds acoustically, because you really wanna sleep when he speaks
- more determined and structured projects (in terms of timeslots and meetings)

let the exercise sheets goes to the end of the semester, don't stop it in the middle

7.3 You can leave remarks and further feedback here.

knowledge for hobby