

Computational Complexity – Prof. Dr. Stefan Kratsch

Lecture Survey – Fachschaft Informatik

November 29, 2016

1 Lecture Evaluation

1.1 Please rate the lecture's concept.

1.1.1 How often did you attend the lecture?

Always - Never

Answers: 7 Mean: 1.4

Standard-Deviation: 0.5



43%

0%

0%

0%



1.1.2 Did the lecture appear to be clearly structured to you?

Yes - No

Answers: 7 Mean: 1.1

Standard-Deviation: 0.3

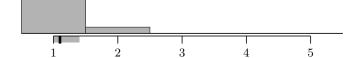


 $14\,\%$

0%

0%

0%



1.1.3 Have topics been illustrated by sensible examples?

Always - Never

Answers: 7 Mean: 2.0

Standard-Deviation: 0.8

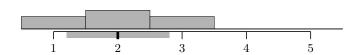
29%

 $43\,\%$

29%

0%

0%



1.1.4 Were the slides/lecture notes helpful?

Very helpful – Not helpful

Answers: 7 Mean: 1.7

Standard-Deviation: 0.5

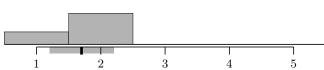


71%

0%

0%

0%



1.1.5 Have the topics been explained extensively enough?

Always - Never

Answers: 7



 $14\,\%$

29%

14%

0%



2 Lecturer Evaluation

2.1 Please rate Prof. Dr. Stefan Kratsch.

2.1.1 How much of the content do you understand during the lecture?

Everything – Nothing

Answers: 7 Mean: 2.0

Standard-Deviation: 0.5

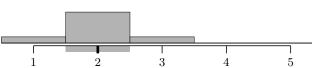
 $14\,\%$

71%

 $14\,\%$

0%

0%

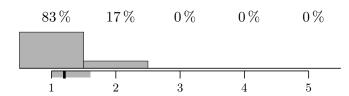


2.1.2 Did the lecturer answer your questions profoundly?

Always - Never

Answers: 6 Mean: 1.2

Standard-Deviation: 0.4




2.1.3 Was the lecturer available for questions outside of the lecture?

Always - Never

Answers: 6 Mean: 1.0

Standard-Deviation: 0.0

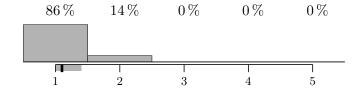


2.1.4 Could you understand the lecturer acoustically?

Very well – Not at all

Answers: 7 Mean: 1.1

Standard-Deviation: 0.3

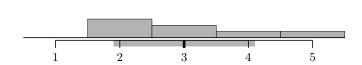


2.1.5 The speed of proceeding was...

Too fast - Too slow

Answers: 7 Mean: 3.0

Standard-Deviation: 1.1



29%

14%

 $33\,\%$

 $14\,\%$

0%

3 Module Evaluation

3.1 Please rate the module as a whole.

3.1.1 Did the course teach you helpful knowledge and abilities that will be useful in later work life?

0%

 $33\,\%$

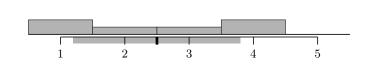
43%

 $17\,\%$

Much - Nothing

Answers: 6 Mean: 2.5

Standard-Deviation: 1.3



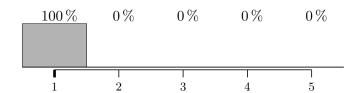
17%

3.1.2 Do the obligatory course achievements support successful completion of the module?

Yes - No

Answers: 4 Mean: 1.0

Standard-Deviation: 0.0

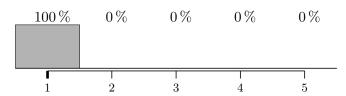


3.1.3 Do you think the obligatory course achievements are adequate?

Yes – No

Answers: 4 Mean: 1.0

Standard-Deviation: 0.0

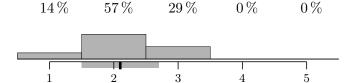


3.1.4 Did your interest in this module's field of study change?

Strongly inc. – Strongly dec. $\,$

Answers: 7 Mean: 2.1

Standard-Deviation: 0.6



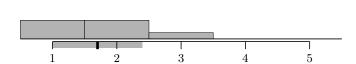
3.1.5 Would you recommend taking this module to your best friend?

Yes - No

Answers: 7

Mean: 1.7

Standard-Deviation: 0.7



 $14\,\%$

0%

0%

14%

 $43\,\%$

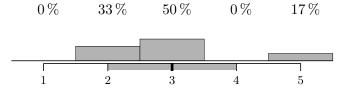
 $43\,\%$

3.1.6 In relation to the number of credit points awarded, is the amount of work to be done justified?


Too high – Too low

Answers: 6

Mean: 3.0 Standard-Deviation: 1.0



3.2 How much time did you spend on this module every week, including lecture, exercises, exercise tasks...?



4 Exercise Evaluation

4.1 Please rate the quality of the exercises that accompanied the lecture.

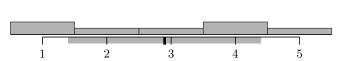
4.1.1 How often did you attend the exercise class?

Always - Never

Answers: 7 Mean: 2.9

Standard-Deviation: 1.5






4.1.2 Have the exercise sheets been available on time?

Always – Never

Answers: 6 Mean: 1.0

Standard-Deviation: 0.0

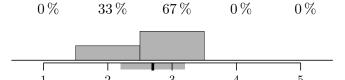


4.1.3 The difficulty of the exercise sheets varied...

Not at all – Greatly

Answers: 6 Mean: 2.7

Standard-Deviation: 0.5



4.1.4 Did the contents of the exercises match the current contents of the lecture?

Lecture far ahead – Lecture far behind

 $17\,\%$

0%

0%

0%

 $67\,\%$

17%

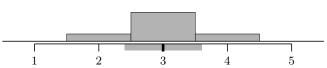
33%

0%

17%

Answers: 6 Mean: 3.0

Standard-Deviation: 0.6

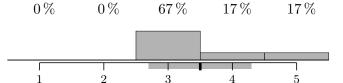


4.1.5 Judge the size of your exercise group!

Too big - Too small

Answers: 6 Mean: 3.5

Standard-Deviation: 0.8

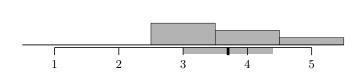


4.1.6 Usually I thought the exercises were...

Too difficult – Very easy

Answers: 6 Mean: 3.7

Standard-Deviation: 0.7



50%

5 Exercise Class Evaluation

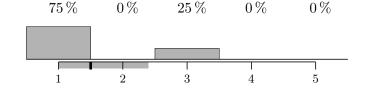
5.1 Please rate the exercise class you visited.

5.1.1 Has the tutor been available for questions outside of the tutorial?

Always - Never

Answers: 4 Mean: 1.5

Standard-Deviation: 0.9

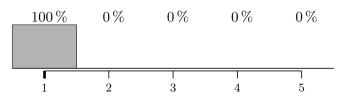


5.1.2 Could you understand your tutor's corrections and gradings?

Always – Never

Answers: 2 Mean: 1.0

Standard-Deviation: 0.0



5.1.3 Did the tutor manage to handle all the relevant content in the exercise class?

 $50\,\%$

 $20\,\%$

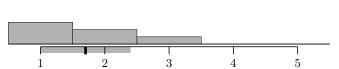
33%

 $40\,\%$

Always - Never

Answers: 6 Mean: 1.7

Standard-Deviation: 0.7



 $17\,\%$

0%

0%

0%

0%

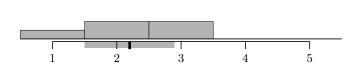
5.1.4 Would you recommend visiting this exercise class?

Yes - No

105 110

Answers: 5 Mean: 2.2

Standard-Deviation: 0.7



 $40\,\%$

6 Comprehensive Rating

6.1 Please give an overall rating of the course on a scale from excellent (1) to very poor (6).

excellent (1)	43%	
good(2)	57%	
satisfactory (3)	0%	
adequate (4)	0%	
poor (5)	0%	
very poor (6)	0%	

7 Free Text Comments

7.1 Which aspects of the course did you like?

/

no mandatory course archivements to be admitted to the exam

That it focuses on Intuition rather than pesky derails.

7.2 What could be improved?

/

proofs on the slides

I think Prof. Kratsch could highlight the imortant parts of a proof more.

7.3 You can leave remarks and further feedback here.

/

Fragebogen für Lehrende

Die Daten aus diesem Teil stammen von den Lehrenden.

1 Vorlesungsdaten

Anzahl Studierender in der Vorlesung zu Beginn des Semesters	15	
Anzahl Studierender in der Vorlesung zum Ende des Semesters	7	
Anzahl Studierender in den Übungen zu Beginn des Semesters	7	
Anzahl Studierender in den Übungen zum Ende des Semesters	4	
Zahl der Klausuranmeldungen		

2 Übungsbetrieb

Anzahl der Übungsgruppen		
Durchschnittliche Gruppengröße zum Ende des Semesters		

Die Übungsgruppen wurden wie folgt eingeteilt:

Nicht zutreffend: Es gab nur 1 Übungsgruppe.

3 Hilfreiches

Eine Probeklausur wurde nicht angeboten.

Musterlösungen für Übungsaufgaben wurden nicht angeboten.

4 Freitextfelder

4.1 Was hat Ihrer Ansicht nach bei der Durchführung des Moduls gut funktioniert?

* DAS THEMA HAT SEHR GUTE STUDENTEN AUS MATHEMATIK UND INFORMATIK MASTER ANGEZOGEN. EINE WIEDERHOLUNG ALLE 3-4 SEMESTER GEPLANT. * GRUPPENARBEIT IN DEN ÜBUNGEN, BETREUT DURCH TUTOR.

4.2 Was würden Sie beim nächsten Mal anders machen und weshalb?

4.3 Falls Studienleistungen verlangt wurden: Wie bewerten Sie deren Wirksamkeit bezüglich des Lernerfolgs?

4.4 Weitere Anmerkungen

_