

Chip Design – Prof. Dr. Jens Vygen

Lecture Survey – Fachschaft Informatik

November 29, 2016

1 Lecture Evaluation

1.1 Please rate the lecture's concept.

1.1.1 How often did you attend the lecture?

| Always – Never | 54% | 46% | 0% | 0% | 0% |
|---|-------------|--------|--------|----|----|
| Answers: 11 Mean: 1.5 Standard-Deviation: 0.5 | 1 | 2 | 1 3 | 4 | 5 |
| 1.1.2 Did the lecture appear to be clearly structu | ured to you | ı? | | | |
| Yes – No | 82% | 18% | 0% | 0% | 0% |
| Answers: 11 Mean: 1.2 Standard-Deviation: 0.4 | 1 | 1 2 | 1 3 | 4 | 5 |
| 1.1.3 Have topics been illustrated by sensible exa | amples? | | | | |
| Always – Never | 82% | 18% | 0% | 0% | 0% |
| Answers: 11 Mean: 1.2 Standard-Deviation: 0.4 | 1 | 2 | 3 | 1 | 5 |

1.1.4 Were the slides/lecture notes helpful?

| Very helpful – Not helpful | 91% | 9% | 0% | 0% | 0% |
|----------------------------|-----|---------------|----|----|----|
| Answers: 11 Mean: 1.1 | | | | | |
| Standard-Deviation: 0.3 | 1 | $\frac{1}{2}$ | 3 | 4 | 5 |

1.1.5 Have the topics been explained extensively enough?

| Always – Never | 64% | 36% | 0% | 0% | 0% |
|--------------------------|-----|-----|----|----|----|
| Answers: 11 Mean: 1.4 | | | | | |
| Standard-Deviation: 0.5 | 1 | 2 | 3 | 4 | 5 |

2 Lecturer Evaluation

2.1 Please rate Prof. Dr. Jens Vygen.

2.1.1 How much of the content do you understand during the lecture?

| Everything – Nothing | 18% | 64% | 18% | 0% | 0% |
|---|-----|-----|-----|----|----|
| Answers: 11 Mean: 2.0 Standard-Deviation: 0.6 | 1 | 2 | 3 | 4 | 5 |

2.1.2 Did the lecturer answer your questions profoundly?

| Always – Never | 89% | 11% | 0% | 0% | 0% |
|---|--------------|------------|-------|--------|----|
| Answers: 9 | | | | | |
| Mean: 1.1 Standard-Deviation: 0.3 | 1 | 2 | 3 | 4 | 5 |
| 2.1.3 Was the lecturer available for questions ou | ıtside of th | e lecture? | | | |
| Always – Never | 83% | 17% | 0% | 0% | 0% |
| Answers: 6 Mean: 1.2 | | | | | |
| Standard-Deviation: 0.4 | 1 | 2 | 3 | 1 4 | 5 |
| 2.1.4 Could you understand the lecturer acoustic | cally? | | | | |
| Very well – Not at all | 100% | 0% | 0% | 0% | 0% |
| Answers: 10 Mean: 1.0 | | | | | |
| Standard-Deviation: 0.0 | 1 | 2 | 3 | 4 | 5 |
| 2.1.5 The speed of proceeding was | | | | | |
| Too fast – Too slow | 0% | 27% | 73% | 0% | 0% |
| Answers: 11 Mean: 2.7 | | | | | |
| Standard-Deviation: 0.4 | 1 | 2 | 3 | 4 | 5 |

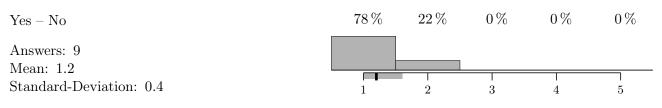
3 Module Evaluation

3.1 Please rate the module as a whole.

3.1.1 Did the course teach you helpful knowledge and abilities that will be useful in later work life?

| $\mathrm{Much}-\mathrm{Nothing}$ | 40% | 40% | 10% | 0% | 10% |
|----------------------------------|-----|-----|-----|----|--------|
| Answers: 10 Mean: 2.0 | | _ | | | |
| Standard-Deviation: 1.2 | 1 | 2 | 3 | 4 | 1 5 |

3.1.2 Do the obligatory course achievements support successful completion of the module?

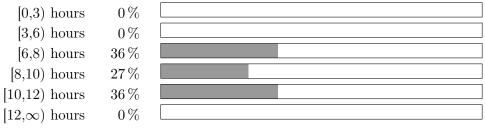


3.1.3 Do you think the obligatory course achievements are adequate?

| Yes - No | 56% | 44% | 0% | 0% | 0% | | | | |
|---|-------------------|--------------------|-----|----|------|--|--|--|--|
| Answers: 9 Mean: 1.4 Standard-Deviation: 0.5 | 1 | 2 | 3 | 4 | 5 | | | | |
| 3.1.4 Did your interest in this module's field of s | tudy chan | ge? | | | | | | | |
| Strongly inc. – Strongly dec. | 20% | 40% | 40% | 0% | 0% | | | | |
| Answers: 10 Mean: 2.2 Standard-Deviation: 0.7 | 1 | 2 | 3 | 4 | 5 | | | | |
| 3.1.5 Would you recommend taking this module to your best friend? | | | | | | | | | |
| 3.1.5 Would you recommend taking this module | to your be | est friend? |) | | | | | | |
| 3.1.5 Would you recommend taking this module $\ensuremath{\operatorname{Yes}}$ – $\ensuremath{\operatorname{No}}$ | to your be 27% | est friend? 46% | 0 % | 0% | 27% | | | | |
| | - | | | 0% | 27 % | | | | |
| Yes – No Answers: 11 Mean: 2.5 | 27 % | 46 % | 0% | 4 | 5 | | | | |

| 100 mgn 100 low | 0,0 | 0,0 | 0 = 70 | 0,0 | 0,0 | |
|--------------------------------------|------------|-----|--------|-----|-----|--|
| Answers: 11 | | | | | | |
| Mean: 2.9 Standard-Deviation: 0.3 | [1 | 2 | 3 | 4 | 5 | |

3.2 How much time did you spend on this module every week, including lecture, exercises, exercise tasks. . . ?



4 Exercise Evaluation

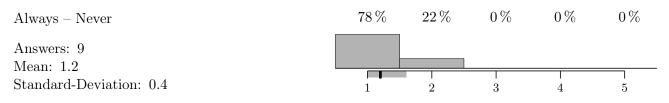
4.1 Please rate the quality of the exercises that accompanied the lecture.

4.1.1 How often did you attend the exercise class?

| Always – Never | 27% | 46% | 18% | 0% | 9% |
|--------------------------|-----|-----|-----|----|----|
| Answers: 11 Mean: 2.2 | | | | | |
| Standard-Deviation: 1.1 | 1 | 2 | 3 | 4 | 5 |

4.1.2 Have the exercise sheets been available on time?

| 4.1.2 Have the exercise sheets been available | on time: | | | | |
|---|----------------|-----------|-------------|------|----|
| Always – Never | 64% | 36% | 0% | 0% | 0% |
| Answers: 11 | - | | | | |
| Mean: 1.4 | | | | | |
| Standard-Deviation: 0.5 | 1 | 2 | 3 | 4 | 5 |
| 4.1.3 The difficulty of the exercise sheets var | ied | | | | |
| Not at all – Greatly | 0% | 20% | 80% | 0% | 0% |
| Answers: 10 | | | | | |
| Mean: 2.8 Standard Deviation: 0.4 | | | | 1 | |
| Standard-Deviation: 0.4 | 1 | 2 | 3 | 4 | 5 |
| 4.1.4 Did the contents of the exercises match | h the current | contents | of the lect | ure? | |
| Lecture far ahead – Lecture far behind | 0% | 0 % | 100% | 0% | 0% |
| Answers: 11 | | | | | |
| Mean: 3.0 | | I | | | |
| Standard-Deviation: 0.0 | 1 | 2 | 3 | 4 | 5 |
| 4.1.5 Judge the size of your exercise group! | | | | | |
| Too big – Too small | 0% | 0 % | 100% | 0% | 0% |
| Answers: 10 | | | | | |
| Mean: 3.0 Standard-Deviation: 0.0 | | l | T | 1 | |
| Standard-Deviation: 0.0 | 1 | 2 | 3 | 4 | 5 |
| 4.1.6 Usually I thought the exercises were | | | | | |
| Too difficult – Very easy | 0% | 9% | 91% | 0% | 0% |
| Answers: 11 | | | | | |
| Mean: 2.9 Standard Deviation: 0.2 | | - | | | |
| Standard-Deviation: 0.3 | 1 | 2 | 3 | 4 | 5 |
| 5 Exercise Class Evaluation | | | | | |
| 5.1 Please rate the exercise class you vis | sited. | | | | |
| 5.1.1 Has the tutor been available for question | ons outside of | the tutor | rial? | | |
| - | | | | | |



5.1.2 Could you understand your tutor's corrections and gradings?

| Always – Never | 40% | 50% | 10% | 0% | 0% |
|--------------------------|-----|-----|-----|----|-------|
| Answers: 10 Mean: 1.7 | | | | | |
| Standard-Deviation: 0.6 | 1 | 2 | 3 | 4 | 5 |

5.1.3 Did the tutor manage to handle all the relevant content in the exercise class?

| Always – Never | 70% | 30% | 0% | 0% | 0% |
|--------------------------|-----|-----|----|----|----|
| Answers: 10 Mean: 1.3 | | | | | |
| Standard-Deviation: 0.5 | 1 | 2 | 3 | 4 | 5 |

5.1.4 Would you recommend visiting this exercise class?

| Yes – No | 60% | 30% | 10% | 0% | 0% |
|---|-----|-----|-------|----|----|
| Answers: 10 Mean: 1.5 Standard-Deviation: 0.7 | 1 | 2 | 3 | 4 | 5 |

6 Comprehensive Rating

6.1 Please give an overall rating of the course on a scale from excellent (1) to very poor (6).

 $\begin{array}{ccc} \text{excellent} (1) & 54 \\ \text{good} (2) & 46 \\ \text{satisfactory} (3) & 0 \\ \text{adequate} (4) & 0 \\ \text{poor} (5) & 0 \\ \text{very poor} (6) & 0 \end{array}$

| 54% | |
|-----|--|
| 46% | |
| 0% | |
| 0% | |
| 0% | |
| 0% | |

7 Free Text Comments

7.1 Which aspects of the course did you like?

7.2 What could be improved?

Programming Excercides are a lot of work

7.3 You can leave remarks and further feedback here.

*He seems to know a lot on the subject but he is still able to say "I don't know" when there is something he does not know. - * I like that

Fragebogen für Lehrende

Die Daten aus diesem Teil stammen von den Lehrenden.

1 Vorlesungsdaten

| Anzahl Studierender in der Vorlesung zu Beginn des Semesters | 29 |
|--|----|
| Anzahl Studierender in der Vorlesung zum Ende des Semesters | 21 |
| Anzahl Studierender in den Übungen zu Beginn des Semesters | 25 |
| Anzahl Studierender in den Übungen zum Ende des Semesters | 21 |
| Zahl der Klausuranmeldungen | 21 |

2 Übungsbetrieb

| Anzahl der Übungsgruppen | 1 |
|---|----|
| Durchschnittliche Gruppengröße zum Ende des Semesters | 21 |

Die Übungsgruppen wurden wie folgt eingeteilt: Nicht zutreffend: Es gab nur 1 Übungsgruppe.

3 Hilfreiches

Eine Probeklausur wurde nicht angeboten. Musterlösungen für Übungsaufgaben wurden nicht angeboten.

4 Freitextfelder

4.1 Was hat Ihrer Ansicht nach bei der Durchführung des Moduls gut funktioniert?

4.2 Was würden Sie beim nächsten Mal anders machen und weshalb?

4.3 Falls Studienleistungen verlangt wurden: Wie bewerten Sie deren Wirksamkeit bezüglich des Lernerfolgs?

4.4 Weitere Anmerkungen

_