

# Computer Animation – Prof. Dr. Andreas Weber

Lecture Survey – Fachschaft Informatik

November 29, 2016

Turned in Questionnaires: 4

## 1 Lecture Evaluation

# 1.1 Please rate the lecture's concept.

## 1.1.1 How often did you attend the lecture?

Always – Never	0%	75%	25%	0%	0%
Answers: 4					
Mean: 2.2 Standard-Deviation: 0.4	1		2	1	
	1	2	3	4	5
1.1.2 Did the lecture appear to be clearly struct	ured to yo	u?			
Yes – No	50%	50%	0%	0%	0%
Answers: 4					
Mean: 1.5 Standard-Deviation: 0.5	1			1	
Standard-Deviation. 0.9	1	2	3	4	5
1.1.3 Have topics been illustrated by sensible ex	amples?				
Always – Never	75%	0%	25%	0%	0%
Answers: 4		_			
Mean: 1.5 Standard-Deviation: 0.9	1	2	2	1	5
Mean: 1.5 Standard-Deviation: 0.9	1	2	3	4	5
	1	2	3	4	5
Standard-Deviation: 0.9	1	2 25 %	1 3 75 %	1 4 0 %	5
Standard-Deviation: 0.9 <b>1.1.4 Were the slides/lecture notes helpful?</b> Very helpful – Not helpful Answers: 4	-		-		
Standard-Deviation: 0.9 <b>1.1.4 Were the slides/lecture notes helpful?</b> Very helpful – Not helpful Answers: 4 Mean: 2.8	0%	25 %	75 %	0 %	0 %
Standard-Deviation: 0.9 <b>1.1.4 Were the slides/lecture notes helpful?</b> Very helpful – Not helpful Answers: 4	-		75 %		
Standard-Deviation: 0.9 <b>1.1.4 Were the slides/lecture notes helpful?</b> Very helpful – Not helpful Answers: 4 Mean: 2.8	0%	25 %	75 %	0 %	0 %
Standard-Deviation: 0.9 <b>1.1.4 Were the slides/lecture notes helpful?</b> Very helpful – Not helpful Answers: 4 Mean: 2.8 Standard-Deviation: 0.4	0%	25 %	75 %	0 %	0 %
<ul> <li>Standard-Deviation: 0.9</li> <li>1.1.4 Were the slides/lecture notes helpful?</li> <li>Very helpful – Not helpful</li> <li>Answers: 4</li> <li>Mean: 2.8</li> <li>Standard-Deviation: 0.4</li> <li>1.1.5 Have the topics been explained extensively</li> <li>Always – Never</li> <li>Answers: 4</li> </ul>	0 %	25 %	75 %	0%	0%
<ul> <li>Standard-Deviation: 0.9</li> <li>1.1.4 Were the slides/lecture notes helpful?</li> <li>Very helpful – Not helpful</li> <li>Answers: 4</li> <li>Mean: 2.8</li> <li>Standard-Deviation: 0.4</li> <li>1.1.5 Have the topics been explained extensively</li> <li>Always – Never</li> <li>Answers: 4</li> <li>Mean: 1.8</li> </ul>	0 % 1 25 %	25 % 2 75 %	75 %	0%	0%
<ul> <li>Standard-Deviation: 0.9</li> <li>1.1.4 Were the slides/lecture notes helpful?</li> <li>Very helpful – Not helpful</li> <li>Answers: 4</li> <li>Mean: 2.8</li> <li>Standard-Deviation: 0.4</li> <li>1.1.5 Have the topics been explained extensively</li> <li>Always – Never</li> <li>Answers: 4</li> </ul>	0 %	25 %	75 %	0%	0%

# 2 Lecturer Evaluation

# 2.1 Please rate Prof. Dr. Andreas Weber.

# 2.1.1 How much of the content do you understand during the lecture?

Everything - Nothing	25%	75%	0%	0%	0%
Answers: 4 Mean: 1.8 Standard-Deviation: 0.4					
Standard-Deviation: 0.4	1	2	3	4	

# 2.1.2 Did the lecturer answer your questions profoundly?

Always – Never	75%	25%	0%	0%	0%
Answers: 4					
Mean: 1.2 Standard-Deviation: 0.4	1	2	3	4	5
2.1.3 Was the lecturer available for questions ou	itside of th	e lecture?	2		
Always – Never	75%	25%	0%	0%	0%
Answers: 4 Mean: 1.2					
Standard-Deviation: 0.4	1	2	3	4	5
2.1.4 Could you understand the lecturer acoustic	cally?				
Very well – Not at all	100%	0%	0%	0%	0%
Answers: 4 Mean: 1.0					
Standard-Deviation: 0.0	1	$\frac{1}{2}$	3	4	5
2.1.5 The speed of proceeding was					
Too fast – Too slow	0%	25%	75~%	0%	0%
Answers: 4		Γ			
Mean: 2.8	Γ				

# 3 Module Evaluation

# 3.1 Please rate the module as a whole.

3.1.1 Did the course teach you helpful knowledge and abilities that will be useful in later work life?

Much - Nothing	0%	75%	25%	0%	0%
Answers: 4 Mean: 2.2					
Standard-Deviation: 0.4	1	2	3	4	5

# 3.1.2 Do the obligatory course achievements support successful completion of the module?


Yes – No	25%	75%	0%	0%	0%
Answers: 4 Mean: 1.8					
Standard-Deviation: 0.4	1	2	3	4	5

## 3.1.3 Do you think the obligatory course achievements are adequate?

Yes – No	100%	0%	0%	0%	0%
Answers: 4 Mean: 1.0 Standard-Deviation: 0.0	<b>Г</b> 1	2	3	4	5
3.1.4 Did your interest in this module's field of s	tudy chan	ge?			
Strongly inc. – Strongly dec.	25%	75%	0%	0%	0%
Answers: 4					
Mean: 1.8 Standard-Deviation: 0.4	1	2	3	4	5
3.1.5 Would you recommend taking this module	to your b	est friend?			
3.1.5 Would you recommend taking this module $Yes - No$	-	est friend? $50\%$		0%	0%
Yes – No Answers: 4	-			0%	0%
Yes – No	-			0%	0%
Yes – No Answers: 4 Mean: 1.5	50 %	50 %	0%	1 4	5

100 nign – 100 low	0 /0	0 70	100 /0	0 /0	0 /0
Answers: 4 Mean: 3.0					
Standard-Deviation: 0.0	1		<b>I</b>	4	F
	1	2	3	4	Э

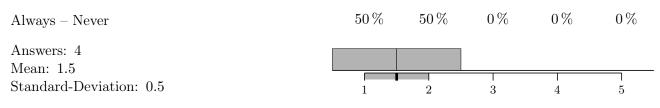
3.2 How much time did you spend on this module every week, including lecture, exercises, exercise tasks. . . ?



## 4 Exercise Evaluation

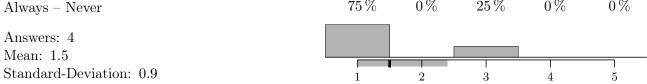
# 4.1 Please rate the quality of the exercises that accompanied the lecture.

#### 4.1.1 How often did you attend the exercise class?



## 4.1.2 Have the exercise sheets been available on time?

Always – Never	75%	25%	0%	0%	0%
Answers: 4 Mean: 1.2					
Standard-Deviation: 0.4	1	2	3	4	5
4.1.3 The difficulty of the exercise sheets varied	l				
Not at all – Greatly	0%	0%	50%	25%	25%
Answers: 4 Mean: 3.8					
Standard-Deviation: 0.8	1	$\frac{1}{2}$	3	4	5
4.1.4 Did the contents of the exercises match t	he current	contents	of the lect	ture?	
Lecture far ahead – Lecture far behind	0%	50%	25%	25%	0%
Answers: 4 Mean: 2.8					
Standard-Deviation: 0.8	1	2	3	4	5
4.1.5 Judge the size of your exercise group!					
Too big – Too small	0%	0%	100%	0%	0%
Answers: 4					
Mean: 3.0 Standard-Deviation: 0.0	1	2	<b>I</b> 3	4	5
4.1.6 Usually I thought the exercises were					
Too difficult – Very easy	0%	50%	50%	0%	0%
Answers: 4 Mean: 2.5					
Standard-Deviation: 0.5	1	2	3	4	5
5 Exercise Class Evaluation					
5.1 Please rate the exercise class you visite	ed.				
5.1.1 Has the tutor been available for questions	outside of	the tuto	rial?		
Always – Never	75%	0%	25%	0%	0%



## 5.1.2 Could you understand your tutor's corrections and gradings?

Always – Never	100%	0%	0%	0%	0%
Answers: 4 Mean: 1.0					
Standard-Deviation: 0.0	1	2	3	4	5

## 5.1.3 Did the tutor manage to handle all the relevant content in the exercise class?

Always – Never	75%	25%	0%	0%	0%
Answers: 4 Mean: 1.2					
Standard-Deviation: 0.4	1	2	3	4	5

## 5.1.4 Would you recommend visiting this exercise class?

Yes – No	100%	0%	0%	0%	0%
Answers: 4 Mean: 1.0					
Standard-Deviation: 0.0	1	2	3	4	5

# 6 Comprehensive Rating

6.1 Please give an overall rating of the course on a scale from excellent (1) to very poor (6).

 $\begin{array}{ccc} \text{excellent} (1) & 0\\ \text{good} (2) & 75\\ \text{satisfactory} (3) & 25\\ \text{adequate} (4) & 0\\ \text{poor} (5) & 0\\ \text{very poor} (6) & 0 \end{array}$ 

## 7 Free Text Comments

## 7.1 Which aspects of the course did you like?

many examples for the various techniques

The movies

## 7.2 What could be improved?

- grammar and spelling on the slides

## 7.3 You can leave remarks and further feedback here.