Usable Security and Privacy – Prof. Dr. Matthew Smith

Lecture Survey – Fachschaft Informatik

4. September 2015

1 Lecture Evaluation

1.1 Please rate the lecture's concept.

1.1.1 How often did you attend the lecture?

Always – Never	59%	38%	0%	3%	0%
Antworten: 29					
Durchschnitt: 1.5 Standardabweichung: 0.7					
Standardabweichung. 0.1	1	2	3	4	5
1.1.2 Did the lecture appear to be clearly struct	ured to you	u?			
Yes - No	50%	43%	3%	3%	0%
Antworten: 30					
Durchschnitt: 1.6 Standardabweichung: 0.7			<u> </u>	<u> </u>	
Standardabweichung. 0.7	1	2	3	4	5
1.1.3 Have topics been illustrated by sensible ex	amples?				
Always – Never	63%	33%	3%	0%	0%
Antworten: 30					
Durchschnitt: 1.4 Standardahurgichung: 0.6			<u> </u>	1	
Standardabweichung: 0.6	1	2	3	4	5
1.1.4 Were the slides/lecture notes helpful?					
Very helpful – Not helpful	33%	50%	17%	0%	0%
i i i i i i i i i i i i i i i i i i i	00 /0				
Antworten: 30					
Antworten: 30 Durchschnitt: 1.8				I	
Antworten: 30	1	2		1 4	5
Antworten: 30 Durchschnitt: 1.8	1				5
Antworten: 30 Durchschnitt: 1.8 Standardabweichung: 0.7	1 een explai		extensive	ly?	5
Antworten: 30 Durchschnitt: 1.8 Standardabweichung: 0.7 1.1.5 Have there been topics that should have b	1 een explai	ned more	extensive	ly?	
Antworten: 30 Durchschnitt: 1.8 Standardabweichung: 0.7 1.1.5 Have there been topics that should have b Many – None Antworten: 30 Durchschnitt: 3.6	1 een explai	ned more 13 %	extensive	ly?	
Antworten: 30 Durchschnitt: 1.8 Standardabweichung: 0.7 1.1.5 Have there been topics that should have b Many – None Antworten: 30	1 een explai	ned more	extensive	ly?	
Antworten: 30 Durchschnitt: 1.8 Standardabweichung: 0.7 1.1.5 Have there been topics that should have b Many – None Antworten: 30 Durchschnitt: 3.6	1 een explai 3 %	ned more 13 %	extensive	ly? 50 %	17 %
Antworten: 30 Durchschnitt: 1.8 Standardabweichung: 0.7 1.1.5 Have there been topics that should have b Many – None Antworten: 30 Durchschnitt: 3.6 Standardabweichung: 1.0	1 een explai 3 %	ned more 13 %	extensive	ly? 50 %	17 %

Everything – Nothing	57%	33%	10%	0%	0%
Antworten: 30 Durchschnitt: 1.5					
Standardabweichung: 0.7	1	2	3	4	5

2.1.2 The speed of proceeding was...

Too fast – Too slow	0%	10%	80%	10%	0%
Antworten: 30 Durchschnitt: 3.0 Standardabweichung: 0.4	1	1	3	4	5
2.1.3 Did the lecturer answer your questions pro	foundly?				
Always – Never	71%	21%	7%	0%	0%
Antworten: 28 Durchschnitt: 1.4 Standardabweichung: 0.6	1	2	3	4	5
2.1.4 Was the lecturer available for questions ou	tside of th	e lecture?)		
Always – Never	61%	21%	18%	0%	0%
Antworten: 28 Durchschnitt: 1.6					
Standardabweichung: 0.8	1	2	3	4	5
2.1.5 Could you understand the lecturer acoustic	cally?				
Very well – Not at all	77%	17%	3%	3%	0%
Antworten: 30 Durchschnitt: 1.3 Standardabweichung: 0.7		2	1	1	5
3 Exercise Evaluation					
3.1 Please rate the quality of the exercises	that acco	mpanied	the lect	ure.	
3.1.1 How often did you attend the exercise clas	is?				
Always – Never	35%	35%	24%	0%	6%
Antworten: 17					
Durchschnitt: 2.1 Standardabweichung: 1.1	1	2	3	4	5
3.1.2 Did the contents of the exercises match the	e current o	contents o	of the lect	ure?	
Lecture far ahead – Lecture far behind	0%	28%	72%	0%	0%
Antworten: 18 Durchschnitt: 2.7					
Standardabweichung: 0.4	1	2	3	4	5

3.1.3 Have the exercise sheets been available on time? $40\,\%$ $20\,\%$ 0%0%Always - Never $40\,\%$ Antworten: 15 Durchschnitt: 2.0 ٦ Г Standardabweichung: 0.9 4 3 $\mathbf{5}$ 1 $\mathbf{2}$ 3.1.4 Judge the size of your exercise group! Too big - Too small 6% $0\,\%$ 88%6% $0\,\%$ Antworten: 17 Durchschnitt: 2.9 ٢ Standardabweichung: 0.5 21 3 4 $\mathbf{5}$ 3.1.5 Usually I thought the exercises were... 0% $0\,\%$ $0\,\%$ Too difficult – Very easy $100\,\%$ 0%Antworten: 18 Durchschnitt: 3.0 **1** 3 Standardabweichung: 0.0 1 2 4 53.1.6 The difficulty of the exercises varied... 0% $14\,\%$ $7\,\%$ Greatly - Not at all $71\,\%$ 7%Antworten: 14 Durchschnitt: 3.1 Г 1 $\frac{1}{2}$ Standardabweichung: 0.7 4 $\mathbf{5}$ 3

4 Module Evaluation

4.1 Please rate the module as a whole.

4.1.1 Did the course teach you helpful knowledge and abilities that will be useful in later work life?

$\mathrm{Much}-\mathrm{Nothing}$	50%	40%	7%	3%	0%
Antworten: 30 Durchschnitt: 1.6					
Standardabweichung: 0.8	1	2	3	4	5


4.1.2 In relation to the number of credit points awarded, is the amount of work to be done justified?

Too high – Too low	0%	0%	78%	18%	4%
Antworten: 27 Durchschnitt: 3.3					
Standardabweichung: 0.5	1	2	3	4	5

4.1.3 Do the obligatory course achievements support successful completion of the module?

Yes - No	27%	23%	50%	0%	0%
Antworten: 22					
Durchschnitt: 2.2 Standardabweichung: 0.8	1	2	3	4	5
4.1.4 Do you think the obligatory course achieve	ements are	adequate	?		
Yes – No	23%	41%	32%	0%	4%
Antworten: 22 Durchschnitt: 2.2					
Standardabweichung: 1.0	1	2	3	4	5
4.1.5 Did your interest in this module's field of s	study chan	ge?			
Strongly inc. – Strongly dec.	17%	52%	17%	10%	3%
Antworten: 29					
Durchschnitt: 2.3 Standardabweichung: 1.0	1	2	3	1 4	5
4.1.6 Would you recommend taking this module	to your be	est friend?	?		
Yes – No	63%	30%	7%	0%	0%
Antworten: 30					
Durchschnitt: 1.4 Standardabweichung: 0.6	1	2	3	4	5

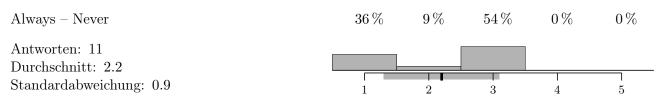
4.2 How much time did you spend on this module every week, including lecture, exercises, exercise tasks...?



5 Exercise Class Evaluation

5.1 Please rate the exercise class you visited.

5.1.1 Has the tutor been available for questions outside of the tutorial?



5.1.2 Could you understand your tutor's corrections and gradings?

Always – Never	18%	27%	54%	0%	0%
Antworten: 11 Durchschnitt: 2.4					
Standardabweichung: 0.8	1	2	3	4	5

5.1.3 Did the tutor manage to handle all the relevant content in the exercise class?


Always – Never	27%	27%	46%	0%	0%
Antworten: 11 Durchschnitt: 2.2 Standardabweichung: 0.8	1	2	3	1 4	٦ 5

5.1.4 Would you recommend visiting this exercise class?

Yes – No	27%	18%	54%	0%	0%
Antworten: 11 Durchschnitt: 2.3 Standardabweichung: 0.9	1	2	3	4	5

6 Comprehensive Rating

6.1 Please give an overall rating of the course on a scale from excellent (1) to very poor (6).



/0	
70	
70	
6	
6	
%	

7 Free Text Comments

7.1 Which aspects of the course did you like?

The course is comprehensive and clear.

- Friendly personality of lecturer
- Relation to current practical/relevant occurrences in "the world of privacy & tc."
- Humour/kindness
- Fairness rg: volume & prepar. for exam
- Edward Snowden

- good examples

- lectures for interesting up-to-date topics

The prof.

Very practical

Great interactions with students during the lecture

- interactivity
- discussion
- bringing in own ideas/topics

Usefulness, interesting to me personally.

Prof is extremely motivated and models the lecture according to the students interests. The lecture is very engaging and not just a boring presentation

Studies that are shown

The lecturer is speaking English very well!

- Some lectures beside the topic of ten lecture/module => Remarks from Prof. Smith to the talk in the USA

- talking in groups about questions

7.2 What could be improved?

- Video recordings of all lectures would be fantastic
- Access for external visitors to course materials
- Group building (?)
- Readings very "voluminous"

This lecture seemed to have not much content.

Upload slides and papers directly after the lecture

- making the slides available before the lecture so you can make notes on them

- workload of the exercise could be a bit more balanced

7.3 You can leave remarks and further feedback here.

- Thanks for opportunity to participate as external visitor
- Reports from conferences would be great
- Inform on current research topics for B/MA.
- Inform on volunteer opportunities @ conferences/EFF

- I like the new questionaire design!

Best lecturer I've had during university. If every Prof lectured like Prof. Smith, people would be much better Computer Scientists

Evaluation techniques were discussed in detail - but practical work/results were hardly discussed. Thus: less techniques, more practical stuff.

The number of students registered for the course are more that the available seats. Often some people have to stand or sit on the ground.

Lecturers' Questionnaire

This part contains data provided by the lecturers.

1 Lecture metadata

Number of students in the lecture at the beginning of the semester	≈ 40
Number of students in the lecture at the end of the semester	36
Number of students participating in the exercise classes at the beginning of the semester	_
Number of students participating in the exercise classes at the end of the semester	≈ 30
Number of students that have registered for the exam	45

2 Exercise classes

Block exercise in groups of 2-3 $\,$

The students have been assigned to an exercise class in the following way: Not applicable: There is only one exercise class.

3 Helpful stuff

There has been **no** test exam.

Sample solutions for exercise tasks have \mathbf{not} been distributed.

4 Free text comments

4.1 In your opinion, what aspects of the module worked well this semester?

Interaction! Students were motivated and actively took part in the cours.

4.2 What would you change if you were to offer this module again and why?

I was a littel too slow in the beginning and had to drop some interesting topics at the end.

4.3 In case there have been obligatory course achievements: Please judge on their effectivity regarding the learning success of the students.

4.4 Further remarks

I enjoyed working with my students.