# Image Acquisition and Analysis in Neuroscience

Jun.-Prof. Dr. Thomas Schultz

7. Mai 2014

1 Multiple Choice					
1.1 Please rate the quality of the lecturer's teaching.					
1.1.1 Comprehensibility of the presen	ted topi	cs			
++	67%				
+	0%				
_	33%				
	0 %				
$N/A^*$	0 %				
1.1.2 Structural ordering of topics (go	olden th	read)			
++	67%				
+					
	0 %				
	0%				
$N/A^*$	0%				
1.1.3 Quality of the course material (	slides. e	exercise sheets, lecture notes )			
		merene sineete, rectare metee, rrry			
++					
+	33% $0%$				
	0 %				
	0 %				
,					
1.1.4 Usefulness of the course materi	al to pre	epare or review the presented topics			
++	67%				
+	0%				
_	33%				
	0%				
$N/A^*$	0%				
1.1.5 Clarification of topics by given	example	s			
++	67%				
+	33%				
_	0%				
	0%				
$N/A^*$	0%				
1.1.6 Commitment and enthusiasm o	f +ba	aturar.			
++	100 %				
+	0%				

 $0\,\%$ 

0 % 0 %

N/A\*

1.2 Please rate the organisation of	of the c	ourse.
1.2.1 Allocation of the exercise group	os	
++	67%	
+	0%	
_	33%	
	0 %	
N/A*	0 %	
1.2.2 Availability of the course mater	ials (eCa	ampus, Website,)
++	100%	
+	0%	
<u> </u>	0 %	
	0 %	
$N/A^*$	0 %	
1.2.3 Satisfying number of exercise g	roups	
++	100%	
+	0%	
_	0%	
	0%	
$N/A^*$	0%	
1.3 Please rate how the following	staten	nents fit your opinion.
1.3.1 The organisation of the course	seemed	to be well-thought-out
++	67%	
+	33%	
_	0%	
	0%	
$N/A^*$	0%	
1.3.2 The exercises/homework tasks	were vei	rbalised very well
++	67%	
+	33%	
_	0 %	
	0 %	
$N/A^*$	0 %	
11/11	5 70	


++	67%	
+	33%	
_	0%	
	0%	
$N/A^*$	0 %	
,		
1.3.4 Within the course scientific me	thods and	concepts have been imparted to me
++	33%	
+	33%	
_	33%	
	0%	
$N/A^*$	0%	
1.3.5 The contents of the course had	l a relatio	n to practical problems
++	100%	
+	0%	
_	0%	
	0%	
$N/A^*$	0%	
1.3.6 In this course I have been taug later work life	ht helpful	knowledge and abilities which I can use in my
++	33%	
+	0%	
<u>'</u>	33%	
	0%	
$N/A^*$	33%	
1.4 Please estimate the effort and		exity of this course.
	•	•
1.4.1 The speed of the proceeding w	as	
too high	0%	
exactly right	100%	
too low	0 %	
N/A	0 %	
$N/A^*$	0 %	
1.4.2 The amount of material to be s		as
		as
1.4.2 The amount of material to be	studied wa	as
1.4.2 The amount of material to be stoo high	studied wa $33\%$	3S
1.4.2 The amount of material to be stoo high exactly right	studied wa $33\%$ $67\%$	3S

1.3.3 The preconditioned contents of this course were adequately known to me


1.4.3 The complexity of the lecture v	was					
too high	0 %					
exactly right	100%					
too low	0%					
$N/A^*$	0%					
1.4.4 The complexity of the exercise	was					
too high	0%					
exactly right	67%					
too low	33%					
$N/A^*$	0%					
1.4.5 The effort needed to solve ther exercises/homework tasks was						
too high	0 %					
exactly right	100%					
too low	0%					
$N/A^*$	0%					
1.4.6 The effort for the preparation a too high exactly right	and revis $33\%$ $67\%$	ion of the lecture was				
too low	0 %					
N/A*	0 %					
1.5 Please rank the size of the ro		nd exercise groups.				
1.5.1 The lecture room was						
too big	33%					
appropriate	67%					
too small	0%					
$N/A^*$	0%					
1.5.2 The exercise room was						
too big	33%					
appropriate	67%					
too small	0 %					
N/A*	0 %					
1.5.3 The size of the exercise group						
too big	0%					
appropriate	100 %					
too small	0 %					
$N/A^*$	0%					

1.6 Please as	ssess th	ne value of	the	exercise	groups	to help	o understanding	the	presented
tonics									


#### 1.6.1 Repetition of the course topics




## 1.6.2 Clarification of questions regarding the course



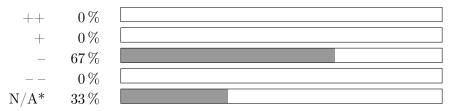
#### 1.6.3 Application of the contents of the course



## 1.6.4 Presentation of solutions for exercises



#### 1.6.5 Preparation for the final exam (estimation)

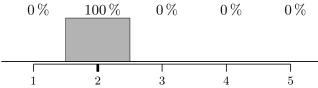


#### 1.7 Please compare your interest in the topics of the course before visiting the course.

Extremely interested – Almost not interested 0% 100% 0% 0%

Antworten: 3 Durchschnitt: 2.0

Standardabweichung: 0.0



### 1.8 Please rate your interest in the topics of the course after visiting the course.

Extremely interested – Almost not interested

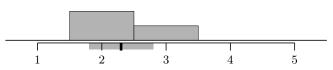
0% 67%

 $33\,\%$ 

0 % 0 %

Antworten: 3 Durchschnitt: 2.3

Standardabweichung: 0.5



## 1.9 please give an overall rating of the course on a scale from excellent(1) to very poor(6).

excellent (1)	67%	
good(2)	0%	
satisfactory (3)	33%	
adequate $(4)$	0%	
poor $(5)$	0%	
very poor (6)	0%	

#### 1.10 Which things of the course did you like?

 $good\ examples/pictures$ 

## 1.11 What could be improved?

Less content, but more details.

## 1.12 You can leave remarks and feedback to our survey here.