Advanced Topics in Computer Graphics 2

Prof. Dr. Reinhard Klein

7. Mai 2014

1	NΛ	٠.,۱	+:	n	\mathbf{L}	Ch	٠٠i	
1	171	u	L	U		\sim	IUI	LE

1.1	Please	rate	the	quality	of	the	lecturer ¹	's	teaching.
T. T	i icasc	Iacc	LIIC	quanty	O.	LIIC	iccturci	J	tcaciiiig.

1.1.1	Comprehensibility	of the	presented	topics

++	0%	
+	67%	
_	33%	
	0%	
N/A*	0%	

1.1.2 Structural ordering of topics (golden thread)

++	67%	
+	33%	
_	0%	
	0%	
N/A*	0%	

1.1.3 Quality of the course material (slides, exercise sheets, lecture notes, \dots)

++	0%	
+	67%	
_	0%	
	33%	
N/A*	0%	

1.1.4 Usefulness of the course material to prepare or review the presented topics

++	0%	
+	67%	
_	0%	
	33%	
N/A*	0%	

1.1.5 Clarification of topics by given examples

++	33%	
+	33%	
_	33%	
	0%	
N/A*	0%	

1.1.6 Commitment and enthusiasm of the lecturer

++	100%	
+	0%	
_	0%	
	0%	
N/A*	0%	


0%	
0%	
0%	
)%	
)%	
)%	
(eCampus, Website,)
1%	
ac.	
)%	
atements fit your opir	nion.
ned to be well-thought-	out
)%	
e verbalised very well	
7 %	
3%	
)%	
) %	
J /U	
100 () () () () () () () () () () () () ()	Solution Color C

1.3.3 The preconditioned contents of	this co	urse were adequately known to me
++	0 %	
+	33%	
_	33%	
	0 %	
N/A^*		
- 1,	33 70	
1.3.4 Within the course scientific me	thods a	nd concepts have been imparted to me
++	67 %	
+	33 %	
_	0%	
N/A^*		
N/A	0 70	
1.3.5 The contents of the course had	l a relati	on to practical problems
++	67 %	
+	33 %	
_	0 %	
 NT / A *	0 %	
N/A^*	0%	
later work life		ul knowledge and abilities which I can use in my
later work life ++	33%	ul knowledge and abilities which I can use in my
later work life	$33\% \ 33\%$	ul knowledge and abilities which I can use in my
later work life $++$	33 % 33 % 33 %	ul knowledge and abilities which I can use in my
ter work life	33 % 33 % 33 % 0 %	ul knowledge and abilities which I can use in my
later work life	33 % 33 % 33 % 0 % 0 %	
ter work life	33 % 33 % 33 % 0 % 0 %	
later work life	33 % 33 % 33 % 0 % 0 %	
later work life	33 % 33 % 33 % 0 % 0 % d comp	
later work life	33 % 33 % 33 % 0 % 0 % d comp	
later work life	33 % 33 % 33 % 0 % 0 % d comp	
later work life	33 % 33 % 33 % 0 % 0 % d comp	
later work life	33 % 33 % 33 % 0 % 0 % d comp	
later work life	33 % 33 % 33 % 0 % 0 % d comp as 67 % 33 % 0 %	
later work life	33 % 33 % 0 % 0 % d comp as 67 % 33 % 0 %	lexity of this course.
later work life	33 % 33 % 0 % 0 % d comp as 67 % 33 % 0 %	lexity of this course.
later work life	33 % 33 % 0 % 0 % d comp as 67 % 33 % 0 %	lexity of this course.
later work life	33 % 33 % 33 % 0 % 0 % d comp as 67 % 33 % 0 % 0 %	lexity of this course.
later work life	33 % 33 % 0 % 0 % d comp as 67 % 33 % 0 % 0 % studied v 100 % 0 %	lexity of this course.


1.4.3 The complexity of the lecture v	was	
too high	67%	
exactly right	33%	
too low	0%	
N/A^*	0%	
1.4.4 The complexity of the exercise	was	
too high	33%	
exactly right	67%	
too low	0%	
N/A^*	0%	
1.4.5 The effort needed to solve ther	exercise	es/homework tasks was
too high	33%	
exactly right	67%	
too low	0 %	
N/A^*	0%	
1.4.6. The effect for the properties of	and marria	ion of the lecture was
1.4.6 The effort for the preparation a		ion of the fecture was
too high	67%	
į e	33%	
too low	0 %	
$ m N/A^*$ 1.5 Please rank the size of the ro	0%	nd exercise groups
1.5 Fiedse fallik the size of the re	Joins an	id exercise groups.
1.5.1 The lecture room was		
	67%	
too big appropriate	33%	
too small	0%	
N/A*	0 %	
11/11	0 70	
1.5.2 The exercise room was		
too big	0%	
appropriate	100%	
too small	0%	
N/A^*	0%	
1.5.3 The size of the exercise group	was	
too big	0 %	
appropriate	100 %	
too small	0 %	
N/A^*	0%	

1.6 Please assess the value of the exercise groups to help understanding the presented topics.


1.6.1 Repetition of the course topics




1.6.2 Clarification of questions regarding the course



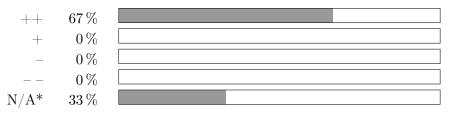
1.6.3 Application of the contents of the course



1.6.4 Presentation of solutions for exercises



1.6.5 Preparation for the final exam (estimation)




1.7 Please compare your interest in the topics of the course before visiting the course.

Extremely interested – Almost not interested 67% 33% 0%

Antworten: 3
Durchschnitt: 1.3

Standardabweichung: 0.5



0%

0%

1.8 Please rate your interest in the topics of the course after visiting the course.

Extremely interested – Almost not interested

ed

67%

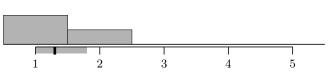
 $33\,\%$

0%


0 % 0 %

Antworten: 3 Durchschnitt: 1.3

Standardabweichung: 0.5



1.9 please give an overall rating of the course on a scale from excellent(1) to very poor(6).



1.10 Which things of the course did you like?

Everything! Cool and interesting stuff!

- Close to current research
- Wide variety of topics covered
- It is about computer graphics

1.11 What could be improved?

Some more intuitive explanations on fundamental math tools and concepts.

- There was far too much material pressed into the lectures
- too fast
- slides are not so good
- overview of required basics

1.12 You can leave remarks and feedback to our survey here.